
A Scouting Mystery



Pow Wow 2005 Santa Clara County Council





January 22, 2005

Board Members

RICHARD M. BRENNER

CHARLIE SCHENCK

PHIL KAGEL

CHARLES E. ERICKSON V.P. Ways & Means

ADOLPH M. QUILICI V.P. Endowment

CHARLIE SCHRAMM

THOMAS LACKOVIC

BILL HIGHLANDER V.P. Marketing

RICHARD NOACK V.P. Membership/Relationships

TOM P. LACKOVIC

JON MICHAELSON Council Attainey

Advisor

BILL BEEMAN

JASON STEIN

970 West Julian Street San Jose, CA 95126

Tel: (408) 280-5088 (860) 479-9088 Fax: (408) 290-5162

watership@accelacouting.org

Dear Cub Scout Leaders and Parents,

On behalf of all of us involved with the Santa Clara County Council, Boy Scouts of America, welcome to Pow Wow 2005, A Scouting Mystery! Cub Scouting is the beginning of the great Scouting adventure for boys, one that is filled with fun and values. The Scouting experiences of the boys in your Den or Pack will remain with them throughout their lives, shaping them into the kinds of leaders our communities and nation need.

Dozens of our Council's most experienced Scouters have devoted hundreds of volunteer hours to preparing this year's Pow Wow for you. Our hope is that you'll find Pow Wow to be meaningful and helpful and that you'll take away from Pow Wow the resources and information you need to help you provide the rich and life-shaping experiences only Scouting can provide for boys.

We at the Santa Clara County Council are prepared and ready to help you accomplish this worthwhile objective. The resources and talents of our District and Council volunteer leaders and professional staff are available to assist you in delivering on Scouting's promise of providing positive and quality programs and experiences for boys.

Your commitment to making a difference in the lives of boys is what makes you special. Finding time in your busy schedule to prepare for and put on Den and Pack and Leaders meetings, to attend trainings and Roundtables, and to help other leaders learn from your experiences, sets you apart and really does make a significant difference in the lives of boys. For all that you do to help shape our future, I'd like to extend our heartfelt thanks—we couldn't do this without you.

Yours in Scouting,

Jason Stein, Scout Executive

CHARACTER EDUCATION FOR THE NEXT GENERATION OF SILICON VALLEY LEADERS

Remember Scouting in Your Will



Santa Clara County Council

January 22, 2005

Dear Cub Scout Leaders and Parents,

Thank you for attending A Scouting Mystery, Pow Wow 2005! All of us who have been involved for the past year in preparing for this year's Pow Wow are delighted that you are here.

It is no mystery to me why you decided to attend Pow Wow. You know that Scouting is the best program available to help us grow our boys. No other program has the fun and values of Scouting. No other program helps develop their characters the way Scouting does. No other program helps them grow as citizens the way Scouting does. And no other program emphasizes personal fitness the way Scouting does.

Our goal in preparing this year's Pow Wow was to help you get the resources and tools and ideas you need to deliver the kind of Cub Scouting program that makes a tangible difference in the lives of boys. We hope you will make the most of Pow Wow—meet with experienced Scouters from throughout the Council who have been in your shoes; learn from your peers who have exciting ideas about getting families and boys involved and interested in Cub Scouting; ask many questions and get many new ideas.

Above all, have fun, both here at Pow Wow and in your positions as Cub Scout Leaders and parents. Boys are very perceptive—they know that when you're having fun, so will they.

Realistically speaking, few of us have the opportunity to bring about any significant change in our world. But the Scouting program offers each of us the opportunity to make a significant difference in the lives of boys. Hopefully when these same boys become the leaders of tomorrow they will remember and live by the values they lived and learned in the Scouting program, thereby bringing about positive change in our communities, nation, and world.

And to think it all begins with a little boy in a blue uniform.

Yours in Scouting,

Dick Noack, Chair, Pow Wow 2005

Boy Scouts of America

TABLE OF CONTENTS

			Page #
Part I	Pow Wow Schedule		6
	Introduction & Reso	urces	11
Part II	Monthly Themes		
	March 2005	Invention Convention	25
	April 2005	Waterways of the USA	43
	May 2005	Cub Pet Pals	61
	June 2005	Destination Parks	87
	July 2005	Play Ball!	105
	August 2005	Campfire Tales and Traditions	125
	September 2005	Cub Scout Round-up	145
	October 2005	To The Rescue	163
	November 2005	My Family Tree	181
	December 2005	Faith, Hope and Charity	203
	January 2006	Music Magic	225
	February 2006	Cubs in the Future	245
Part III	Field Trips		265
Part IV	Class Notes	Using Den Chiefs	305
		Knives	309
-0		Packmaster	319
att	PA	Planning an Action Pack Program	327
411	HH.	'05-'06 Theme Quotations	345
新 <i>1</i> 日		Cub Scouts and the Silver Screen	349
Allos		Ideas for Webelos Activities	365
		Pack Fundraisers and Finance	373
		Scrap Booking	381
	VIS	Rocket Fun	387
	S	Sample Pack Yearly Plan	403
		Selecting Cub Scout Leadership	425
	Pro	Our Flag	429
		Invitation Methods for Cub Scouts	
		(Cub Scout Recruiting)	433

A Scouting Mystery: Pow Wow 2005

Schedule

January 22, 2005

7:15 a.m. to 8:00 a.m. Registration

8:00 a.m. to 8:20 a.m. Opening

8:30 a.m. to 9:30 a.m. Session 1

- 1.1 Boy Behavior
- 1.2 Scrap Booking
- 1.3 Den and Pack Ceremonies
- 1.4 Rocket Fun (Outdoor Session)
- 1.5 Jazzing Up Meetings with Songs and Pizzazz
- 1.6 Nature for Wolf and Bear (Outdoor Session)
- 1.7 Outdoor Cooking with Cub Scouts (Outdoor Session)
- 1.8 Planning an Action Packed Program
- 1.9 Selecting Quality Leaders
- 1.10 Terrific Tigers
- 1.11 Webelos Activity Badges 1
- 1.12 Keeping the Doors Open: Fundraisers and Finance

9:40 a.m. to 10:40 a.m. Session 2

- 2.1 60 Den Leader Tips in 60 Minutes
- 2.2 Boy Behavior
- 2.3 Cool Science for Cub Scouts
- 2.4 It's Magic
- 2.5 Jazzing Up Meetings with Songs and Pizzazz
- 2.6 Nature for Webelos (Outdoor Session)
- 2.7 Outdoor Cooking with Cub Scouts (Outdoor Session)
- 2.8 Games to Play Outside (Outdoor Session)
- 2.9 Supercharging Your Pack Committee
- 2.10 The Scouting Adventure Continues: How to make sure your Cub Scouts become Boy Scouts
- 2.11 Using Den Chiefs
- 2.12 Knife Safety

10:50 a.m. to 11:50 a.m. Session 3

- 3.1 Calling All Cubs: Assuring Your Pack's Survival by Recruiting Cub Scouts
- 3.2 It's Magic





- 3.3 Den and Pack Ceremonies
- 3.4 Games to Play Outside (Outdoor Session)
- 3.5 Nature for Wolf and Bear (Outdoor Session)
- 3.6 Outdoor Cooking with Cub Scouts (Outdoor Session)
- 3.7 Planning an Action Packed Program
- 3.8 Cubmaster Roundtable
- 3.9 Packmaster Keeping Track of Your Pack
- 3.10 The Scouting Adventure: How to make sure your Cub Scouts become Boy Scouts
- 3.11 Webelos Activity Badges 2
- 3.12 Our Flag (Outdoor Session)

11:50 a.m. to 1:30 p.m. Lunch and Baker Street Interactive Sessions (see Next Page)

1:30 p.m. to 2:30 p.m. Session 4

- 4.1 60 Den Leader Tips in 60 Minutes
- 4.2 Boy Behavior
- 4.3 PackMaster Keeping Track of Your Pack
- 4.4 Cool Science for Cub Scouts
- 4.5 Nature for Webelos (Outdoor Session)
- 4.6 Outdoor Cooking with Cub Scouts (Outdoor Session)
- 4.7 Rocket Fun (Outdoor Session)
- 4.8 Safe Scouting for Dens and Packs on the Go
- 4.9 Terrific Tigers
- 4.10 Using Den Chiefs
- 4.11 Webelos Activity Badges 1
- 4.12 Cub Scouts and the Silver Screen

2:40 p.m. to 3:40 p.m. Session 5

- 5.1 Boy Behavior
- 5.2 Calling All Cubs: Assuring Your Pack's Survival by Recruiting Cub Scouts
- 5.3 Den and Pack Ceremonies
- 5.4 It's Magic
- 5.5 Jazzing Up Meetings with Songs and Pizzazz
- 5.6 Planning an Action Packed Program
- 5.7 The Scouting Adventure: How to make sure your Cub Scouts become Boy Scouts
- 5.8 Webelos Activity Badges 2
- 5.9 Games to Play Outside (Outdoor Session)
- 5.10 Our Flag (Outdoor Session)
- 5.11 60 Den Leader Tips in 60 Minutes
- 5.12 Knife Safety

3:45 p.m. to 4:00 p.m. Closing





Pow Wow 2005 Sente Green Council, Baf

A Scouting Mystery Pow Wow 2005

Schedule


January 22, 2005

Class		Sessions				
	1	2	3		4	5
60 Den Leader Tips in 60 Minutes		*			*	*
Boy Behavior	*	*			*	*
Calling All Cubs! Assuring Your Pack's Survival By Recruiting Cub Scouts			*			*
Cool Science for Cub Scouts		*			*	
Cubmaster Roundtable			*			
Cub Scouts and the Silver Screen					*	
Dan and Pack Ceremonies	*		*	Ľ		*
Games to Play Outside (Outdoor)		*	*	Lunch and Baker Street Interactive Sessions		*
It's Magic		*	*	ha		*
Jazzing Up Meetings with Songs and Pizzazz	*	*		nd		*
Keeping the Doors Open: Fundraisers & Finance	*			Ba		
Knife Safety		*		ker		*
Nature for Wolf and Bear (Outdoor)	*		*	St		
Nature for Webelos (Outdoor)		*		reet	*	
Our Flag (Outdoor Session)			*	t In		*
Outdoor Cooking with Cubs Scouts (Outdoor)	*	*	*	ter	*	
Packmaster – Keeping Track of Your Pack			*	acti	*	
Planning An Action Packed Program	*		*	ive		*
Rocket Fun (Outdoor)	*			Se	*	
Safe Scouting for Dens and Packs on the Go				SSic	*	
Scrap Booking	*			ons		
Selecting Quality Leaders	*					
Supercharging Your Pack Committee		*				
Terrific Tigers]	*	
The Scouting Adventure Continues: How to make sure your Cub Scouts become Boy Scouts		*	*			*
Using Den Chiefs		*			*	
Webelos I Activity Badges					*	
Webelos II Activity Badges			*]		*

Baker Street Interactive Sessions (Expanded Midway):

- Academics & Sports Program
- Adult Recognition
- Cub Scout Camping
- Cub Scouting for Boys with Special Needs
- Den Gathering Activities
- Derbies
- Duty to God
- Games to Play Indoors
- LDS Church Sponsored Cub Programs
- Leathercraft
- Neckerchief Slides
- Outdoor Resources
- Pack Ceremony Props
- RAFT
- Scouting Resources
- Scout-O-Rama
- Scrap Booking
- Theme Crafts
- Tied Up in Knots
- Training for Cub Scout Leaders
- Working With Wood
- Wood Badge





The Mystery of Scouting is . . .

(The letters to the puzzle can be found in the Clues that are scattered throughout the Pow Wow Book)

_

|--|

MONTH	THEME	Description
March 2005	Invention Convention	Every Cub Scout can be a genius or an inventor. Learn about inventors and geniuses of the past, present, and future.
April 2005	Waterways of the USA	Cubs can learn about the history, legends of their local rivers, and types of boats used on the different waterways.
May 2005	Cub Pet Pals	Learn to care for a pet, visit a veterinarian, or a local pet shop and see different kinds of exotic pets.
June 2005	Destination Parks	Explore the trails at a local, state or national park, or work on a service project to improve the park.
July 2005	Play Ball!	This is the time of year for sports, outdoor picnics, and exploring. Dens should play sports and learn about sportsmanship.
August 2005	Campfire Tales and Traditions	A campfire is a great way to close the summer and begin the fall; tell a few tall tales, and sing campfire songs.
September 2005	Cub Scout Round-up	Explore the wild and wooly West as you round-up new membership.
October 2005	To The Rescue	Cub Scouts will learn how to avoid accidents and be prepared for emergencies this month. Visit the local center for 9-1-1 calls.
November 2005	My Family Tree	Learn where your ancestors came from and trace your family's heritage. Find out what they did and what their customs were.
December 2005	Faith, Hope & Charity	This time of year is packed with family faiths, hopes for the future, duty to God, and charity to all.
January 2006	Music Magic	Cub Scouts will get their vocal cords humming and their instruments strumming in a musical extravaganza!
February 2006	Cubs in the Future	How will Cub Scouts celebrate the blue and gold banquet in the year 2106?

RESOURCES

Books:

- Nelson, Esther L., <u>The World's Best Funny Songs</u>, New York: Sterling Publishing, 1988
- Drake, Jane & Love, Ann, <u>The Kids Winter Handbook</u>, Toronto, ON: Kids Can Press, Ltd., 2001
- White, Linda, <u>Cooking on a Stick</u>, Salt Lake City: Gibbs Smith Publisher, 1996
- Anderson, Adrienne, <u>Fun & Games for Family Gatherings</u>, San Francisco: Reunion Research, 1996
- Thomas, John and Thomas, Danita, <u>The Ultimate Book of Kid Concoctions 2</u>, Strongville, OH: Kid Concoctions Company, 2000
- Bany-Winters, Lisa, <u>Funny Bones Comedy Games and Activities for Kids</u>, Chicago: Chicago Review Press, 2002
- Hetzer, Linda, Rainy Days and Saturdays, New York: Workman Publishing, 1995
- Buck-Murray, Marian, <u>The Mash and Smash Cookbook Fun and Yummy Recipes</u> <u>Every Kid Can Make!</u>, New York: John Wiley & Sons, 1998
- Allue, Josep, <u>100 Games for Fall</u>, Hauppauge, N.Y.: Barron's, 2001
- Allue, Josep, <u>100 Games for Spring</u>, Hauppauge, N.Y.: Barron's, 2001
- Lithgow, John, <u>A Lithgow Palooza</u>, New York: Fireside Books, 2004
- Wise, Debra, <u>Great Big Book of Children's Games</u>, Pleasantville, N.Y.: Reader's Digest, 1999
- Loeffelbein, Robert, <u>The Recreation Handbook 342 Games and Other Activities</u> for <u>Teams and Individuals</u>, Jefferson, N.C.: McFarland & Company, 1992
- D'Amico, Joan, <u>The Math Chef Over 60 Math Activities and Recipes for Kids</u>, New York: John Wiley & Sons, 1997
- Sweet, Julia, <u>365 Activities for Fitness, Food and Fun for the Whole Family</u>, New York: Contemporary Books, 2001
- Clark, Silvana, <u>301 Bright Ideas for Busy Kids</u>, Naperville, IL: Sourcebooks, Inc, 2003
- Trumbauer, Lisa, <u>Homework Help for Kids on the Net</u>, Brookfield, Conn: The Millbrook Press, 2000
- Trumbauer, Lisa, Cool Sites Free Stuff for Kids on the Net, Brookfield, Conn: The Millbrook Press, 1999



Cool Websites for Kids & Scout Leaders

• Smithsonian Institution: <u>www.si.edu</u> Visit the many museums of the Smithsonian Institution, such as the museum of science, space, and natural history.



- Library of Congress: <u>www.loc.gov</u> Visit the online galleries, and search the catalogs of the world's largest library.
- Discovery Channel School: <u>www.school.discovery.com</u> This site is sponsored by the Discovery Channel, and the content changes all the time – it is a good source for great ideas and interesting information.
- History Channel: <u>www.historychannel.com</u> This is an excellent reference site, and is as good as having an encyclopedia. Search for articles on just about any historical topic. Enter your birth date and find out what historical event happened on that date.
- Academy of Achievement: <u>www.achievement.org/mainmenu.html</u> This site includes biographies of many people in recent history who have made an impact on the world. The "halls" include Art, Business, Courage, Sports, the American Dream, Science, and much more.
- The CIA World Factbook: Flags of the World: <u>www.cia.gov/cia/publications/factbook/docs/flagsoftheworld.html</u> Every flag in the world can be found in this site. Click on a country and learn about the geography, people, government, and economy of that country.
- FOTW (Flags of the World): <u>www.crwflags.com/fotw/flags</u> Learn about the history and symbolism behind any flag of the world. The site contains over 45,000 images of flags.
- U.S. Gazetteer: <u>www.census.gov/cgi-bin/gazetteer</u> Find the exact location of any place in the U.S. Enter the name of the city and state and you will get information on the population, latitude, longitude, zip code, and a map of the location.
- Envirolink: <u>www.envirolink.org</u> This site has lots of information on ongoing environmental projects as well as ways people can get involved.
- Craftbits Free Crafting Projects and Plans: <u>www.craftbits.com</u> Visit this very well done site for 100's of free craft projects and plans ... plus loads and loads of other cool crafting articles, bulletin boards, advice and much more!

• Crayola: <u>www.crayola.com</u> You can find lots of great arts and craft ideas; search by activity, theme or art media. You can also create electronic cards, or print out a card, and color it yourself with Crayola crayons.

• Craft Freebies: <u>www.craftfreebies.com</u>

The place for everything free for crafts. 100's of free craft patterns and projects. Applique, Christmas, clay, crochet and knitting, doll patterns, cross stitch, floral, needlepoint, quilts, rubber stamping, sewing, stained glass, tole painting, and more!

- Crafts for Kids: <u>www.enchantedlearning.com/crafts</u> Lots of craft ideas.
- Family.com: <u>www.familyfun.go.com</u> Lots of fun feature articles on family activities, travel, recipes, education, and more.
- Eddy the Eco-Dog: <u>www.eddytheeco-dog.com</u> This site has free games, free riddles, free comics, and activities that give advise for how to take care of the planet.
- Jelly Belly Candy Shop: <u>www.jellybelly.com</u> You can get a free sample of jellybeans by taking a survey. You can also take a virtual factory tour, visit the bean art gallery, and join the Jelly Belly Taste Bud Club.
- Kid's Domain: <u>www.kidsdomain.com/kids.html</u> Lots of games and pictures to color, software downloads, clip art and a list of similar sites.
- The Virtual Kite Zoo: <u>www.kites.org/zoo</u> Did you know you can make a tetrahedral kite from drinking straws? The site contains many easy-to-make kite plans.
- Idea Box: Recipes: <u>www.theideabox.com/ideas.nsf/recipe</u> This site has over 30 easy recipes for kids. There are recipes for holidays and regular days, breakfasts, lunches, and dinners.



SCIENCE WEBSITES:

- Extreme Science: <u>www.extremescience.com</u> Learn some cool science stuff about time, weather, space, Earth Science, scientists, and technology in this site.
- Science Odyssey: <u>www.pbs.org/wgbh/aso</u> Scroll through the 20th century and see what changes happen in home technology. Also learn about advances in medicine, human behavior, astronomy and life sciences.
- Science Experiments for Kids: <u>www.fatlion.com/science</u> Lots of cool science experiments on air pressure, paper airplanes, slime, and sounds. Plus links to other science-related sites.
- Do Science! <u>www.doscience.com</u> This page offers "things to do while waiting for the food to come" in a restaurant. You'll learn how to make a lava lamp, and lots of things for science fair magic.
- Ask Dr. Universe: <u>www.wsu.edu/DrUniverse</u> Do frogs sleep? Why are flowers colored the way they are? Why does electricity shock? These are some of the questions answered by a cat named Dr. Universe. She hunts down the answers to questions from people all over the world.
- Thinking Fountain: <u>www.sci.mus.mn.us/sln/tf/nav/thinkingfountain.html</u> This is good site for science project ideas. Click on Theme Clusters to find projects by topic. The projects also tell how to tie your topic to science, math and language arts.



FREE STUFF

Running Den meetings on a budget can be a challenge. Crafts materials and snacks for the boys can be expensive. Listed below and in the monthly sections are some ideas for getting some free stuff. Please note that we are not endorsing any of the products listed, nor has any compensation been provided their listing. They are listed mainly for their access to some free and cool stuff.

Tips for ordering Free Stuff:

- Read Carefully: Read the descriptions of the offers carefully to find out exactly what you're getting, so you won't be disappointed when it arrives.
- Follow Directions: You must following the directions <u>exactly</u> as stated, or else you might not get your request.



- Ask for only one of anything you send for.
- Family members, or members in the den must send <u>separate</u> requests. You can do this as a den activity; supply enough notepaper, envelopes, pens, and stamps.
- When sending post cards for your request, use a postcard that is at least 3½ by 5½ inches. You can use blank post cards that are available from the post office, or ones with pictures on them.
- If the directions say to enclose a long self-addressed stamped envelope:
 - Neatly print your name and address in the center of a 10" long envelope as if you were mailing it to yourself. Print your return address in the upper left corner too. Put a first-class stamp on it.
 - Fold up (but don't seal) the long self-addressed envelope and put it inside another 10" long envelope along with your letter to the supplier. Put a first-class stamp on the second envelope too.
 - Neatly print the supplier's address on the outside envelope, along with your return address.
- Expect to wait four to eight weeks for your stuff to arrive. Sometimes you may need to wait longer.
- Abbreviations: SASE=Self-addressed Stamped Envelope, LSASE=Large Selfaddressed Stamped Envelope (usually 8"x10")
- Popular "Free Stuff" website: <u>www.myfree.com</u>

You can order these items FREE from the U.S. Geological Survey:

- Poster: Oceans Ask for: 96-0455
- Pamphlet: Severity of Earthquake Ask for: 93-0505
- Pamphlet: Volcanoes of the United States Ask for: 93-0610

Write to: USGS Information Services Box 25286 Denver, CO 80225

Telephone 1-888-ASK-USGS (1-888-275-8747) http://www.usgs.gov

You can order these items FREE from the National Weather Service:

- Wallet Card: Survival in a Hurricane Ask for: #70027
- Map: Atlantic Hurricane Tracking Map Ask for: #96071
- Booklet: Owlie Skywarn Watch Out Storms Ahead! Ask for: NOAA/PA 200451

Write to: Customer Service Core National Weather Service Headquarters 1325 East West Highway Silver Spring, MD, 20910

You can order these items FREE from the Environmental Protection Agency:

- Coloring Book: Happy Earth Day
- Coloring Book: Save our Species Coloring Book
- Poster: 50 Ways to Make Your World a Better Place
- Comic Book: Adventures of the Garbage Gremlin

Write to: Publications Office of Public Affairs U.S. EPA Region 5 77 W. Jackson Blvd. Chicago, IL 60604



More Free Stuff:

- HotTexas.com Free Hot Sauce Sample: <u>www.hotexas.com/freesamples.htm</u> Fill out their form to receive a free sample of the best habanera H.O.T Sauce on earth.
- Free Chocolate Lovers Cookbook: <u>www.candy-lovers.com/chocolate.html</u> Sign up for their candy lovers newsletter full of candy recipes, ideas and free stuff and they will send you a free recipe book.
- Sizzling Chicken on the Grill <u>Write to: Delmarva Poultry, 16686 County Seat Highway, Georgetown, DE. 19947</u> Receive a booklet of sizzling chicken recipes that are hot off the grill. Include SASE.
- Wall Poster of Sign Language <u>Write to: Sign Language Fun, P.O. Box 367, Stanhope, N.J. 07874</u> Free wall poster of sign language, and helpful guide.
- Life's Little Book of Wellness <u>Write to: Wheat Foods Council TAB, 2305 Grand Blvd 700, Kansas City, MO. 64108</u> Free copy of Life's Little Book of Wellness, with healthy suggestions.
- Pet Magnet <u>Write to: St. Huberts Animal Welfare Center, P.O. Box 159, Madison, N.J. 07940</u> Free magnet containing life saving pet poison control hotline phone number. Include SASE.
- Pet ID Tag <u>Write to: PALS, P.O. Box 1271, San Luis Obispo, CA. 93406</u> To receive a Pet ID tag, print your pet's name, address and your phone number. Include large SASE. Include postage and handling charge of: \$1.
- Memory Stickers

Write to: Memory Stickers, 13435 S. Cedar, Cedar, MI. 49621. Receive some archival-quality acid-free stickers for your memory book. They come in party, sports and hobby themes. Include SASE. Limit is 1 per household.



GENERAL CRAFT TIPS

<u>Discounts for Craft Supplies</u> – Some Arts and Crafts stores, such as Michaels and Aaron Brothers offer discounts to Scout groups. Ask the store manager if the store offers such a discount; you may need to provide your Scout leader card, and submit letter with Pack letterhead.



<u>Scrap Plastic and Leatherette</u> – can be obtained from auto upholstery companies' scrap material. Use for Indian costumes, bookmarks, stool covers, etc.

<u>Scrap Wood</u> – can be obtained from a lumber supply or hardware store that sells wood, such as Home Depo. Ask the store manager for scrap wood for your Cub Scout woodcraft projects.

<u>Cracked Marbles</u> – Heat marbles in 375° oven. Remove and pour into bowl of ice water and watch them crack. These have numerous uses in craft projects.

<u>Puppet Stuffing</u> – Lint from automatic dryers makes good, clean stuffing for puppets. Or stuff them with plastic dry-cleaning bags or worn-out nylon stockings.

<u>Glue</u> – Buying white glue in quart size is more economical. Pour into small containers for use by boys.

<u>To Clean Eggshells</u> – Put empty eggshells in jar and cover with bleach. Leave for 48 hours. This dissolves all the membrane.

<u>Cutting Styrofoam</u> - Some types of Styrofoam can be cut with a knife; the kind with a serrated edge, which can be used as a saw, works best. Heavier types of Styrofoam can be cut best with a coping saw or jigsaw.

<u>Punching Holes in Plastic</u> - To make a hole in plastic, use a hot ice pick or nai1. If you use the nail, be sure to hold it with pliers or something similar so you don't burn your fingers. Coping saws or jigsaws will cut the thick portion of plastic bott1es easier than scissors or knives.

<u>Painting Plastic Bottles</u> - Mix tempera paint with a little powdered detergent. This makes it adhere to the bottles better. Acrylic paint works well, too.

<u>Using Rubber Molds</u> - Dip rubber molds in liquid detergent before removing the plaster casts from inside. The molds will slip off easily without breaking the plaster.

<u>Indian Necklaces</u> - Save cantaloupe seeds and pumpkin seeds. String them together with colored beads in between to make Indian necklaces.

<u>Using Felt-Tip Markers on Plastic</u> – Felt-tip markers will work better on plastic bottles if you first sandpaper the plastic lightly. Then spray with hairspray to protect the decoration. Permanent markers, such as Sharpie pens also work well on plastic.

<u>Bonding Plastic</u> - To bond clear plastic to cardboard, first sandpaper lightly. Then press plastic on with a moderately warm iron, using constant circular motions.

<u>Dyeing Rice, Beans, Macaroni</u> – First, rinse in cold water. Then soak in diluted food coloring until proper shade. Dry on paper towel or newspaper.

<u>Working with Tin</u> - When working on tin projects, rub the edges with steel wool and you will be less likely to cut yourself on sharp edges.



<u>Paint Brush Substitutions</u> - When painting large objects such as scenery for a skit, use a sponge dipped in tempera. Some small objects can be painted with a Q-tip instead of a brush.

<u>RAFT</u> – Resource Area for Teachers (<u>www.raft.net</u>) is a great place for up picking ideas and cheap materials for craft projects. RAFT collects surplus materials donated by local businesses, ranging from cardboard tubes to computers. They also provide workshops on science and craft projects for classroom use. Discount memberships to RAFT are available through the Santa Clara County Council.



Cub Scouting Diamond Jubilee


In 2005 Cub Scouting marks its 75th Anniversary. The official celebration started in September 2004, and continues through December 2005. Here are some things you can do to celebrate this jubilee year:

- Ensure that all members of your Pack, including Tiger Cubs, Cub Scouts, Webelos Scouts, families, and leaders know about this event.
- Plan a celebration commemorating the 75th Anniversary of Cub Scouting by making the anniversary the theme for your Blue and Gold banquet.



- Conduct a service project for your chartered organization or the community. Post a sign or write an article about your project.
- Find out about typical games of the 1930s and play one or more at pack or den meetings during the year.
- Look for former leaders in your pack and invite them to a special event, such as your Blue and Gold banquet.
- Have your pack historian (appoint one if you don't have one) start or update your den or pack scrapbook.
- Make a time capsule. Have each boy contribute an item that represents him. Set a date for when the capsule will be opened.
- Conduct a "Joke-a-Thon 75" at the pack campout. Assign each den a certain number of jokes (totaling 75 for the pack) to tell at your campfire. *Boy's Life* magazine is a great resource for jokes.

More 75th Anniversary Activities



Cub Scout Anniversary Products

Many products marking Cub Scouting's 75th Anniversary are available for purchase at the Scout shop, including balloons, stickers, pens, mugs and specialty items.

See the Birthday Party Flyer

Cub Scouting's 75th Anniversary Awards

In honor of the 75th Anniversary of the Cub Scouting Program, which began in 1930, BSA has developed a set of 75th Anniversary Awards which can be earned by individual Cub Scouts (including Tiger, Wolf, Bear, and Webelos Scouts), Cub Scout Leaders, Families of Cub Scouts, and Cub Scout Packs. Award requirements vary for each level. Each award emblem border features a different color.

Award Requirements Form

Youth Award Patch with red border. For Tiger Cubs, Cub Scouts, and Webelos Scouts.				
Leader Award Patch with blue border. For any registered leader who works with Cub Scouts.				
Family Award Patch with yellow border. For all Tiger Cubs, Cub Scouts, Webelos Scouts, and family members.				
Pack Award Patch with silver border, plus a ribbon streamer for the pack flag. For each youth and adult member of qualifying packs.				
75th ANNIVERSARY CUB SCOUT PACK AWARD 1930 - 2005				



The Cub Scout Outdoor Activity Award is a new award for Tiger Cubs, Wolf and Bear Cub Scouts, and Webelos Scouts. Boys may earn the award in each of the program years as long as the requirements are completed each year. The first time the award is earned, the boy will receive the pocket flap award (shown above), which is to be worn on the right pocket flap of the uniform shirt. Each successive time the award is earned, a wolf track pin (also shown above) may be added to the flap. Leaders should encourage boys to build on skills and experiences from previous years when working on the award for a successive year.

Requirements

All Ranks

Attend Cub Scout day camp or Cub Scout/ Webelos Scout resident camp.

Rank-Specific

- **Tiger Cubs.** Complete one requirement in <u>Achievement 5, "Let's Go Outdoors"</u> (Tiger Cub Handbook) and complete three of the outdoor activities listed below.
- Wolf Cub Scouts. Assemble the "<u>Six Essentials for Going Outdoors</u>" (Wolf Handbook, Elective 23b) and discuss their purpose, and complete four of the outdoor activities listed below.
- **Bear Cub Scouts**. Earn the <u>Cub Scout Leave No Trace Award</u> (Bear Handbook, Elective 25h) and compete five of the outdoor activities listed below.
- Webelos Scouts. Earn the <u>Outdoorsman Activity Badge</u> (Webelos Handbook); and complete six of the outdoor activities listed below.

Outdoor Activities

With your den, pack, or family:

- 1. Participate in a nature hike in your local area. This can be on an organized, marked trail, or just a hike to observe nature in your area.
- 2. Participate in an outdoor activity such as a picnic or park fun day.
- 3. Explain the buddy system and tell what to do if lost. Explain the importance of cooperation.

- 4. Attend a pack overnighter. Be responsible by being prepared for the event.
- 5. Complete an outdoor service project in your community.
- 6. Complete a nature/conservation project in your area. This project should involve improving, beautifying, or supporting natural habitats. Discuss how this project helped you to respect nature.
- 7. Earn the Summertime Pack Award.
- 8. Participate in a nature observation activity. Describe or illustrate and display your observations at a den or pack meeting.
- 9. Participate in an outdoor aquatic activity. This can be an organized swim meet or just a den or pack swim.
- 10. Participate in an outdoor campfire program. Perform in a skit, sing a song, or take part in a ceremony.
- 11. Participate in an outdoor sporting event.
- 12. Participate in an outdoor Scout's Own or other worship service.
- 13. Explore a local city, county, state, or national park. Discuss with your den how a good citizen obeys the park rules.

Cub Scouts Outdoor Activity Award Flyer

